



Colour code - Green

### **Definitions**

Straight on from here or straight on and up from here.

Can be suspended in passageways, corridors or at the foot of stairs, also fixed above doors.



**►** ZEXIT

Up and left from here.

Also denotes forward and across to the left when suspended in open areas.

Up and right from here.

Also denotes forward and across to the right when suspended in open areas.





Left from here.

Right from here.





Down and Left from here.

Down and right form here.





Down form here.

Can be suspended in passageways and corridors and at head of stairs.


### **Installation Pattern**



(Simple sign)



(Rounded Edges)



(Rounded edges with 4 holes on corner)



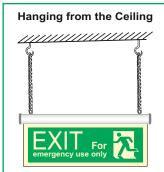
(With hole on corners)




(Two holes on top corner)



(Two holes on top corner) For Top Hanging











Architectural Display





Four Sided hanging Sign





Processed hard Aluminum Sheet

MATERIAL

Glow-

dark

Self Adhesive Vinyl PVC Rigid

Sheet

0.7mm to 3 mm

Telefax: 0129-4081 381 M: 00 98102 91381

e-mail <a href="mailto:info@krmcorporation.com">info@krmcorporation.com</a>, krm@krmcorporation.com



KRM produce a range of exit signs which assist in the identification of the escape route, helping to lead people to a place of safety. An exit route is the route that would normally be used to enter or leave the building.

KRM produce a range of fire exit signs which assist in the identification of the escape route, helping to lead people to their nearest fire exit. A fire exit route is an additional route to the way occupants would normally enter or leave the building





4001 H,G,R,PT



4040 H,G,R,PT

4043 H,G,R,PT















4041 H,G,R,PT





4045 H,G,R,PT





4047 H,G,R,PT



4505 H,G,R,PT



4506 H,G,R,PT 4507 H.G.R.PT



4509 H,G,R,PT 4510 H,G,R,PT



4512 H,G,R,PT





4508 H,G,R,PT

4511 H,G,R,PT

4515 H,G,R,PT



4516 H,G,R,PT

#### For Corridors.







4050 H.G.R.PT







4055 H,G,R,PT

4057 H,G,R,PT



4056 H,G,R,PT



4520 H,G,R,PT



4518 H.G.R.PT







4523 H,G,R,PT 4524 H,G,R,PT





4526 H,G,R,PT

#### When Moving Out of A Door



← ZEXII

ヒZEXII

4643 H,G,R,PT

4054 H,G,R,PT









4005 H.G.R.PT



♥ZEXI

4642 H,G,R,PT

八个

EXIT AS 2





R TO FIRE

4634 H,G,R,PT

FIRE EXIT





4638 H,G,R,PT



4632 H,G,R,PT

Telefax: 0129-4081 381 M: 00 98102 91381

info@krmcorporation.com, krm@krmcorporation.com

Signs in different sizes can be made depending upon the premises requirements, customers desire, Aesthetics & viewing distance

Colour code - Green

SIZE

G=6"x12" H=6"x16"

R=8"x21"

PT=4"x11' MATERIAL

Glowin-the-dark

Self Adhesive (V)inyl PVC

Rigid Sheet 0.7mm to 3 mm

hard

Processed A)luminum Sheet

(1mm)



KRM produce a range of exit signs which assist in the identification of the escape route, helping to lead people to a place of safety. An exit route is the route that would normally be used to enter or leave the building.

KRM produce a range of fire exit signs which assist in the identification of the escape route, helping to lead people to their nearest fire exit. A fire exit route is an additional route to the way occupants would normally enter or leave the building.



Colour code - Green







2822 H,R

2821 H,R



2824 H,R



2813 H,R







4528 G





4064G





4529 G



4530 G



4065 G

2842 H,R



2852 H,R









2854 H,R

Signs for the Corridors or stairwell









4028 G

















**Aluminum** Sheet (1mm)

Telefax: 0129-4081 381 M: 00 98102 91381

info@krmcorporation.com, krm@krmcorporation.com

**V**inyl PVC Sheet to 3 mm

Self Adhesive

**SIZE** G=6"x12"

H=6"x16" R=8"x21" PT=4"x11" WATERIAL Glowin-the-dark

Rigid 0.7mm

Processed hard

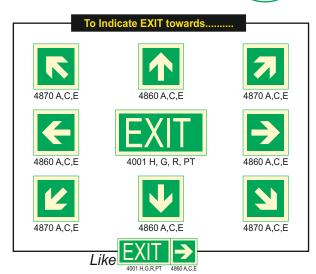
#### **KRM Corporation**

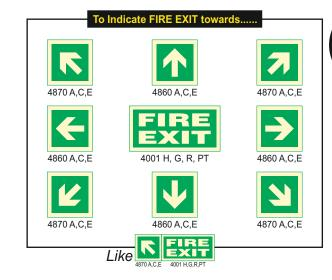


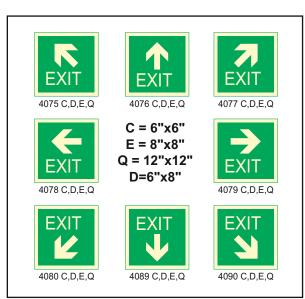
## ESCAPE SIGNS

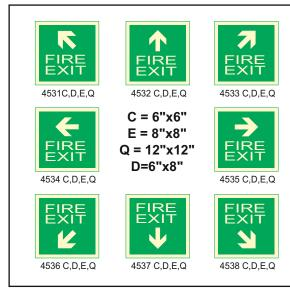


Colour code - Green













Telefax: 0129-4081 381 M: 00 98102 91381

e-mail info@krmcorporation.com, krm@krmcorporation.com

A=4"X4" C=6"X6" D=6"X8" E=8"X8" G=6"x12" Q=12"X12"

MATERIAL

Glowin-the-dark

Self Adhesive **V**inyl

PVC Rigid Sheet 0.7mm to 3 mm

Processed hard

 $\widehat{\mathbb{A}}$ luminum Sheet



### **KRM Corporation**



# ESCAPE SIGNS



To Indicate FIRE EXIT







4459 J







4460 J

4458 J



4457 L





4559 H,R 4560 H,R

These Escape route and refuge area signs are designed to indicate areas of safety for less able persons in the event of an emergency



4561 D,F



4558 H,R

Available with all directional arrows: Send request













4093 G





4547 H







4542 G



4545 H



4548 H







4543 G





4549 H





Colour code - Green

**SIZE** D=6"X8" F=8"X10" G=6"x12" H=6"x16"

J=6"X24" L=4"X16" R=8"X21"

S=8"X12" MATERIAL

Glowin-the-dark

Self Adhesive **V**inyl

PVC Rigid Sheet 0.7 mmto 3 mm

Processed hard **Aluminum** Sheet (1mm)

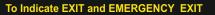
Telefax: 0129-4081 381 M: 00 98102 91381

info@krmcorporation.com, krm@krmcorporation.com





Colour code - Green











4102 H,R







4103 D,F



4100 D,F







R 4062 H,G,R,PT





SIZE

G=6"x12" H=6"x16" R=8"x21" PT=4"x11"

**MATERIAL** 

Glowin-thedark

Self Adhesive Vinyl

PVC Rigid Sheet 0.7mm to 3 mm

Processed hard Aluminum Sheet (1mm)



### ESCAPE Miscellaneous SIGNS



Colour code - Green

SIZE

A=4"X4" C=6"X6"

E=8"X8"

G=6"x12"

H=6"X16"

I=8"X16"

R=8"X21

PT=4"X21 Dots 80mm

96mm

MATERIAL

Glowin-the-dark

Self

Adhesive

(V)inyl

**PVC** (R)igid Sheet

0.7mm

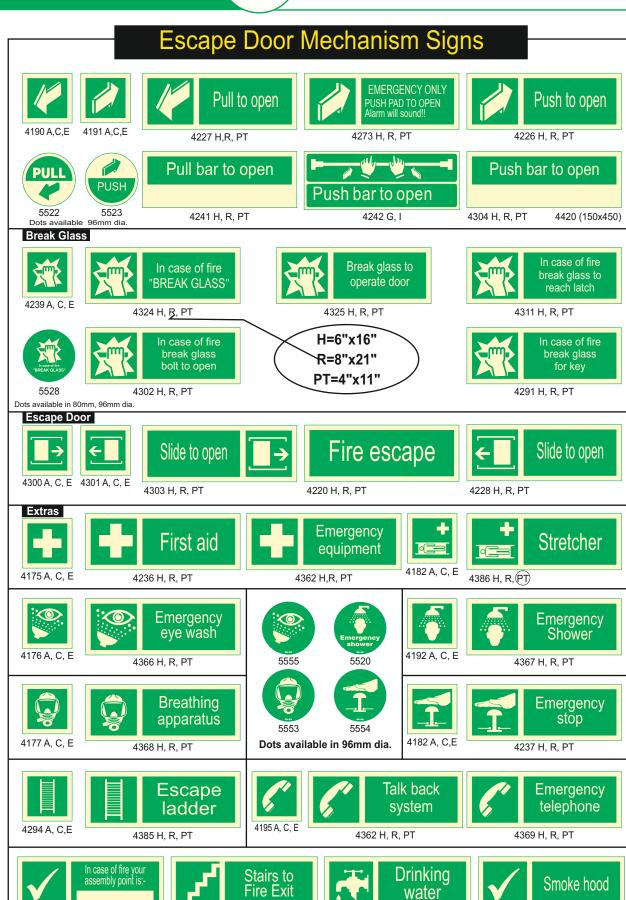
to

3 mm

Processed

hard **Aluminum** Sheet

(1mm)



Telefax: 0129-4081 381 M: 00 98102 91381

4248 H, R, PT

4384 H, R, PT

4382 H, R, PT

water

4566 H, R, PT

### ESCAPE PANORAMIC SIGNS







Colour code - Green

SIZE PA=6"x24" PB=8"x18" PC=10"x22" PD=10"x18" PE=6"x10"

D=6"x8" F=8"x10"

G=6"x12" H=6"x16"

PT=4"x11" /IATERIAL

Glowin-the-dark

Self Adhesive **V**inyl **PVC** Rigid Sheet 0.7mm to 3 mm

Processed



For installation above the doors, to be viewed from both directions.





4163 PA, PB, PC, PD

**Concealed** inward hanging



4464 PA, PB, PC, PD



**Outward** hanging

To be secured 4165 PA, PB, PC, PD to the wall



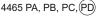


4166 PA, PB, PC, PD



4128 D, F







4167 PA, PB, PC, PD



4168 PA, PB, PC, PD



4466 PA, PB, PC, PD









4862 G,H

hard A)luminum Sheet

Telefax: 0129-4081 381 M: 00 98102 91381

e-mail info@krmcorporation.com, krm@krmcorporation.com